
TORNADO INDUSTRIES 7401 W. LAWRENCE AVENUE CHICAGO, IL 60706 (708) 867-5100 FAX (708) 867-6968 www.tornadovac.com



Parts List Manual For Commercial Use Only



Marathon 2000 Forward Only Extractor

<u>CATALOG NO.</u> 98190 (115V, 60 HZ)

L8190CHP 3/05 ©2005 Tornado Industries All rights reserved.

<u>NOTES</u>

This illustrated parts book covers:

CATALOG NO.	98190
SERIES	Н
SIZE	22"
CAPACITY	20 Gal.
VOLTS	115V
AMPS	15

All specifications are subject to change without notice.

TABLE OF CONTENTS:

Main Assembly	4	Brush Assembly	12
Upper Tank Assembly	5	Pump Assembly	14
Lower Tank Assembly	7	Recovery Dome Assembly	15
Control Panel Assembly	10	Wiring Diagrams	16

Tornado[®] Standard Warranty Program*

10 Years:

Warranties do not cover components subject to normal wear or abuse and misuse, and have other limitations not specified here. For full details, contact your Authorized Tornado Distributor, Service Center, or the Tornado Technical Service Department.

Tornado sales and service representatives are not authorized to waive or alter the terms of this warranty, or to increase the obligations of Tornado under the warranty.

All plastic tanks and rotationally-molded bodies ^{1) 5)}

2 Years:

Parts on all Tornado and Tornado/Karcher cleaning equipment ^{1) 2) 3) 5)}

1 Year:

Labor on all Tornado and Tornado/Karcher cleaning equipment ^{2) 5)}

1 Year:

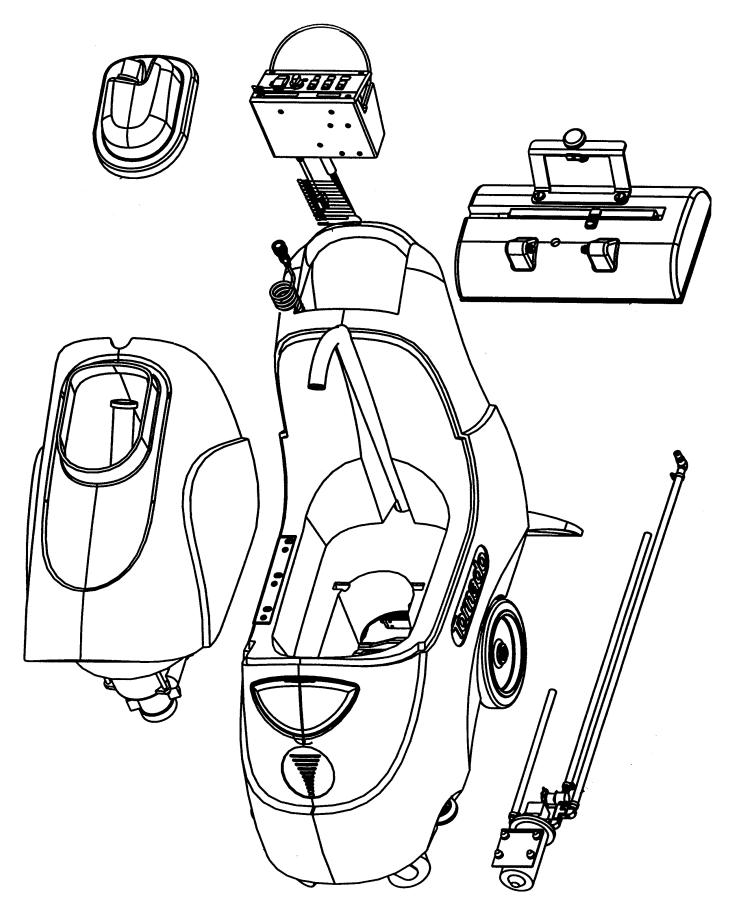
Warranty on batteries and chargers,

one year pro-rated.

* Effective January 1st, 2004. Terms subject to change without notice.

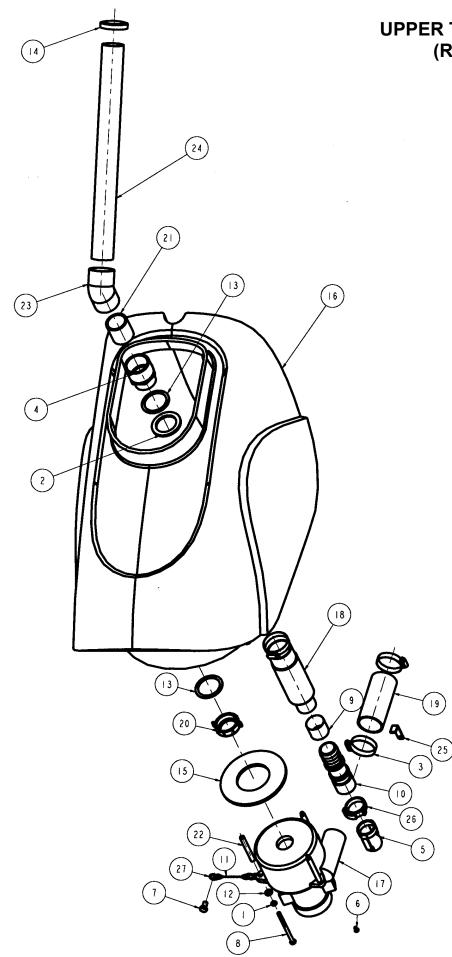
- 1) Windshear™ Blower-Dryer, Insulation Blowers, T191, T201, CV 30, CV 38, CW 50, CW 100, Pro PAC Vacs, Duo-Upright Carpetkeepers™, and all chargers are warranted for 1 (one) year for both parts and labor.
- 2) Warranties on all riding sweepers including the ICC1, KM 100/100 R, KMR 1250, and KMR 1700 are 24 months parts/6 months labor <u>OR</u> 1000 hours of operation, whichever comes first. Warranties on the 75/140 & 90/140 are 24 months parts/12 months' labor <u>OR</u> 1,000 hours of operation whichever comes first.
- 3) All-non wear item parts purchased after warranty expiration are warranted for 90 days.
- 4) Warranty starts from the date of sale to the consumer or, at Tornado's discretion, 6 months after dealer purchased the unit from Tornado, whichever comes first.
- 5) See separate limited 2-year pressure washer policy.

MAIN ASSEMBLY



UPPER TANK ASSEMBLY (REF. #30642)

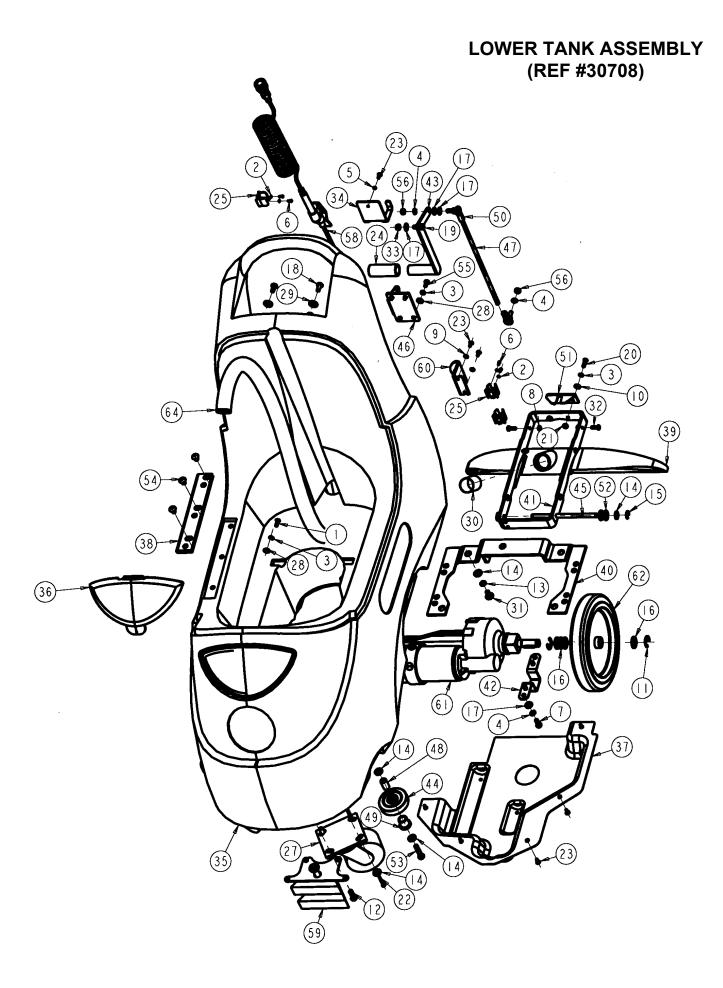
BILL OF MATERIALS						
ITEM	ITEM OTY PART NUMBER DESCRIPTION					
	3	01574	LOCK WASHER 1/4"			
2		05781	GASKET			
3	3	14858	CLAMP-HOSE (SCREW)			
4	1	15088	MALE ADAPTER 1-1/2			
5	1	16089	STOPPER-RETAINED PLUG (DRAIN HOSE)			
6	<u> </u>	16583	SCREW-PHILLIPS PAN HEAD MACHINE #10-24 X 3/8			
7	I	16671	SCREW-HEX HEAD CAP 3/8-16 X 5/8			
8	3	17644	SCREW-HEX HEAD CAP 1/4-20 X 4.00			
9	I	18357	ALUMINUM SLEEVE			
10		18563	DRAIN HOSE, NOZZLE			
11	1	18789	CABLE - COVER RETURN (CAST STEEL)			
12	3	18885	WASHER-PLAIN 1/4			
13	2	18886	WASHER-PLAIN 2.000			
4	1	19097	FILTER-VAC MOTOR INTAKE (STANDPIPE)			
15	1	19119	GASKET-VAC MOTOR			
16		30022	TANK-TOP (ROTOMOLD)			
17		30041	VAC MOTOR			
18	1	30051	DRAIN HOSE-TOP TANK			
19	I	30066	EXHAUST HOSE			
20	1	30067	NUT-PVC-VAC STAND PIPE			
21		30069	PIPE 2"LG-VAC STAND PIPE			
22	3	30070	SPACER-VAC MOTOR			
23	I	30563	ELBOW-VAC STAND PIPE			
24	I	30564	PIPE-LONG-VAC STAND PIPE			
25	1	30584	BRACKET-EXHAUST HOSE			
26	1	31301	CLAMP, HOSE			
27	3	31303	SPLIT RING			



UPPER TANK ASSEMBLY (REF. #30642)

LOWER TANK ASSEMBLY (REF. #30708)

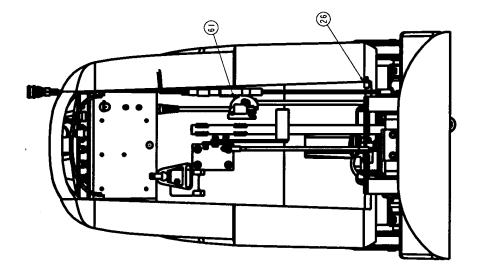
				BILL OF MATERIALS
11	EMQ	TY	PART NUMBE	R DESCRIPTION
		1	00064	SCREW-PHILLIPS OVAL HEAD MACHINE 1/4-20 X 3/4
2		6	01246	LOCK WASHER #6
3		7	01574	LOCK WASHER 1/4"
4		0	01577	LOCK WASHER 5/16"
5			01713	LOCK WASHER #10
$ \frac{9}{7}$		_	01734	SCREW-PHILLIPS ROUND HEAD MACHINE #6-32 X 3/8
8		<u> </u>	02109	SCREW-HEX HEAD CAP 5/16-18 X 3/4
9			03060	NUT-HEX JAM LOCK (NYLON INSERT) 1/4-20 WASHER-PLAIN 199
10			03218	WASHER-PLAIN 1/4
TI			03313	RING RETAINING EXT. 3/4"
12	4		03320	SCREW-HEX HEAD CAP 3/8-16 X 1.000
13	5		03536	LOCK WASHER 3/8"
4		_	03736	WASHER-PLAIN 3/8
15			03947	RING RETAINING EXT. 3/8"
16			03960	WASHER-PLAIN 25/32
17		_	14142	WASHER-PLAIN . 265
19	3		15067	SCREW-PHILLIPS PAN HEAD MACHINE 5/16-18 X 3/4
20	2	+	15677	SCREW-SOCKET HD SHOULDER 3/8D x 3/8
21	2	-+	17508	SCREW-HEX HEAD CAP 1/4-20 X 3/4 NUT-FINISHED HEX 1/4-20
22	4	-+-	17575	SCREW-HEX HEAD CAP 3/8-16 X 3/4
23	9		17848	SCREW-PHILLIPS TRUSS HEAD MACHINE #10-24 X 1/2
24	1		18251	GRIP-HANDLE
25	3	\bot	18468	CL IP-HOSE
26	<u> </u>	-	18717	CLAMP-CABLE (5/8" DIA.)
27	2		18773	CASTER-SWIVEL
29	5		18885	WASHER-PLAIN 1/4
30			19197	WASHER-PLAIN . 328
31	5	+	19207	TUBE-NOZZLE HOSE ADAPTER
32	4	+	19254	SCREW-SLOTTED TRUSS HEAD MACHINE 3/8-16 X 3/4 SCREW-PHILLIPS PAN HEAD MACHINE 1/4-20 X 3/4
33			19513	NUT-HEX LOCK (NYLON INSERT) 5/16-18
34	1		19948	HANGER, DRAIN HOSE
35	1		30021	BOTTOM TANK
36	<u>+ !</u>		30026	INLET COVER-BOTTOM TANK
37	- <u> </u> - <u> </u> -		30027	COVER-PUMP
39	+		30030	HINGE
40	+	+	<u>30031</u> 30032	VACUUM NOZZLE BRACKET-BOTTOM TANK
41	+	+	30033	BRACKET-NOZZLE
42	2		30035	BRACKET-TRANSAXLE
43			30036	LIFT HANDLE
44	2		30044	WHEEL-BUMPER
45			30048	ROD-BRUSH ATTACHMENT
46		+	30049	BRACKET-LIFT HANDLE
<u>47</u> 48	2	+	30056	ROD-LIFT HANDLE
40	2	+	<u>30570</u> 30571	SPACER-BUMPER WHEEL
50	2	+-	30577	BUSHING-BUMPER WHEEL BALL JOINT - HANDLE
51	Ī		30578	BRACKET-ADJUSTING SCREW
52	4		30581	SPACER-BRUSH ROD
53	2		30660	SCREW-HEX HEAD CAP 3/8-16 X 1-5/8
54	6	<u> </u>	30673	SCREW-PHILLIPS ROUND HEAD MACHINE 3/8-16 x 1/2
<u>55</u> 56	4	+	30674	SCREW-PHILLIPS PAN HEAD MACHINE 1/4-20 X 5/8
57	2	1-	30675	NUT-FINISHED HEX 5/16-24
58	++	+	<u>30678</u> 30687	SCREW-PHILLIPS PAN HEAD MACHINE #10-24 X 3/8 ASS'Y SPRAY WAND
59	t-i-	t	30704	WEIGHT ASSEMBLY, EXTRACTOR
60	t i	1	32319	BRACKET - TOOL
61	1		32352	TRANSAXLE
62	2		32353	WHEEL
62	1		07626	CLAMP-HOSE (SCREW) 5/16-7/8
63			23292	ELBOW 5/8 X 1/2 NYLON
64		<u> </u>	30050	HOSE - NOZZLE
65 66		<u> </u>	30052	HOSE-DRAIN BOTTOM TANK
67	2	<u> </u>	32189	ELBOW-SWIVEL 3/8" TUBE
68		<u> </u>	<u>32258</u> 32308	HOSE-3/8" OD X 2" LG. STEM ADAPTER 3/8" X 3/8"
69	<u> </u>		32315	DRAIN HOSE ASSY
·	I			SHITT HOSE ASSI



LOWER TANK ASSEMBLY (REF. #98190)

> NOTE: PLACEMENT OF HOSE WITHOUT PAN.

BOTTOM VIEW



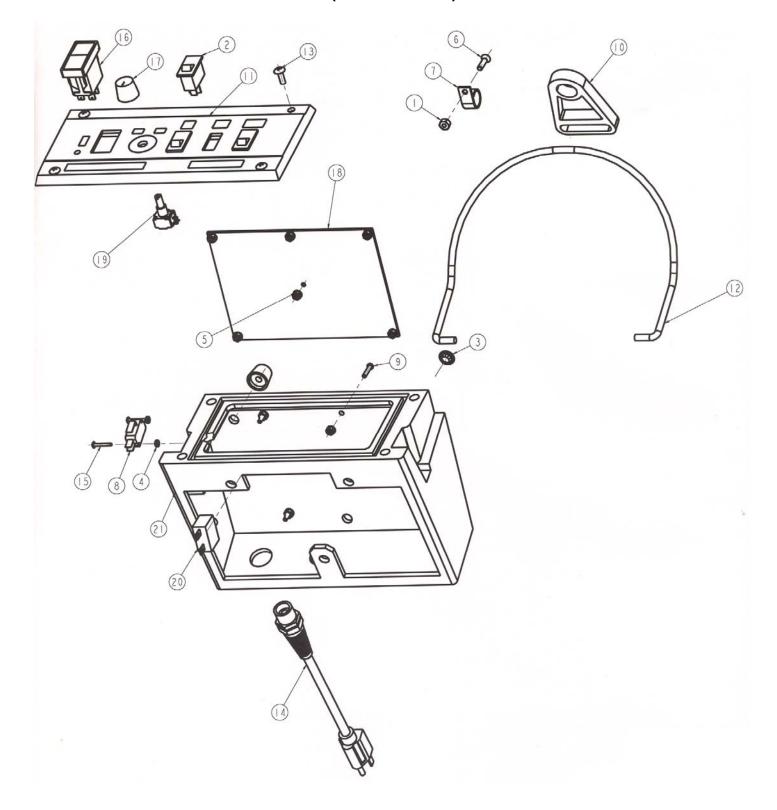
BACK VIEW

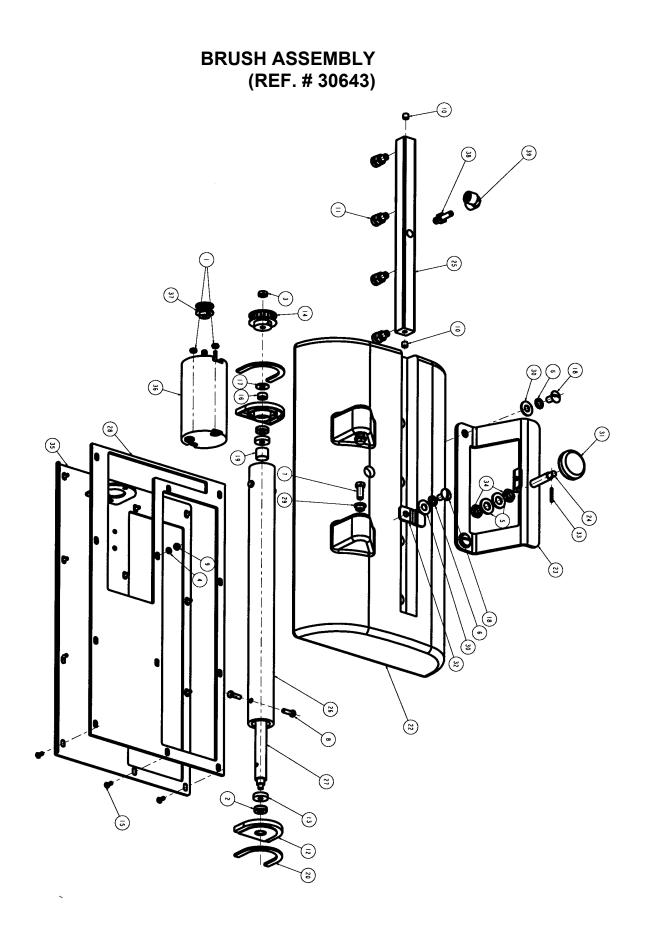
CONTROL PANEL ASSEMBLY (REF. # 30644)

ITEM	QTY	PART NUMBER	DESCRIPTION			
		01477	NUT-FINISHED HEX #10-24			
2	3	10670	SWITCH-ROCKER			
3		14624	PLUG-HOLE			
4	2	15560	NUT-#4-40 (KEPS)			
5	12	17883	NUT-HEX 6-32 LOCK PLASTIC			
6		18339	SCREW-PHILLIPS FLAT HEAD MACHINE #10-24 X 3/4			
7		18717	CLAMP-CABLE (5/8" DIA.)			
8	1	18818	SWITCH-MOMENTARY			
9	6	19124	SCREW-SLOTTED ROUND HEAD MACHINE #6-32 x 3/4			
10	1	19261	BELT CLIP-CORD CONTROL			
		30028	CONTROL PANEL			
12		30038	ROD-DRIVE ACTUATION			
13	4	30676	SCREW-PHILLIPS TRUSS HEAD MACHINE #10-24 x 3/4			
14		30688	ASS'Y POWER CORD			
15	2	30703	SCREW-PHILLIPS TRUSS HEAD MACHINE #4-40 x 3/4			
16	1	32147	SWITCH-CONTROL VAC			
17	2	32172	CONTROL KNOB			
18	1	32330	CONTROLLER - 115 VDC			
19	1	32359	ASS'Y POTENTIOMETER WIRE			
20	1	32362	CIRCUIT BREAKER 20 AMP			
21		32382	CONTROL HOUSING			
23	1	32364	WIRING HARNESS KIT *			
24	1	32377	SOLUTION DECAL *			

* NOT SHOWN

CONTROL PANEL ASSEMBLY (REF. # 30644)



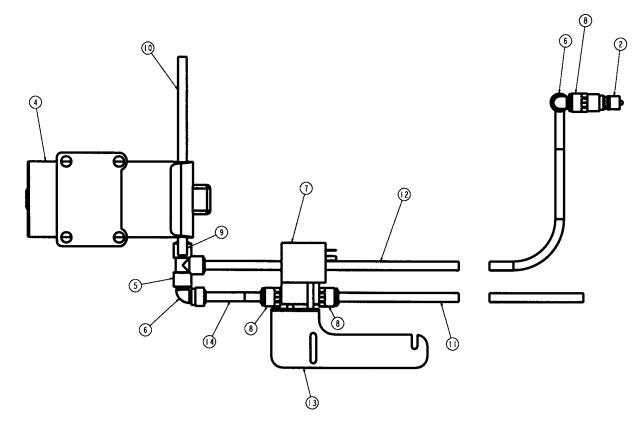


BRUSH ASSEMBLY (REF. #30643)

ITEM	DESCRIPTION	PART #	QTY
1	NUT, HEX. LOCK, KEPS, #10-32	02625	2
2	BEARING, RADIAL BALL	05209	2
3	NUT, HEAVY HEX JAM 5/16-18	05282	1
4	WASHER, LOCK #10	11007	1
5	WASHER, PLAIN 1/2"	16581	2
6	WASHER, LOCK 3/8"	16586	3
7	SCREW, HEX-HEAD CAP 3/8-16 X 7/8	16907	2
8	SCREW, HEX HEAD CAP 1/4-20 X 3/4	17160	4
9	NUT, HEX. LOCK, NYLON INSERT, #10-24	19145	1
10	FITTING, BRASS PLUG 1/8 NPT HEX SOCKET	19149	2
11	SPRAY NOZZLE, 1/8 V-JET	19154	4
12	BEARING BLOCK-BRUSH	19157	2
13	BEARING SEAL	19158	2
14	PULLEY TIMING (SHAFT)	19161	1
15	SCREW, PHILLIPS FLAT HEAD MACHINE #10-24 X ½	19165	12
16	SPACER, 5/16 DELRIN	19190	1
17	WASHER, PLAIN .328	19191	1
18	SCREW, SLOTTED TRUSS-HD MACHINE, 3/8-16 X 3/4	19207	3
19	BEARING SLEEVE ¾" (NYLINER)	19227	2
20	GASKET, BEARING BLOCK	19228	4
21	BELT, TIMING	19233	1
22	BRUSH HOUSING	30023	1
23	BRACKET, BRUSH LEVEL	30034	1
24	ADJUSTING SCREW	30039	1
25	MANIFOLD SPRAYBAR	30045	1
26	BRUSH	30046	1
27	SHAFT, BRUSH	30047	1
28	GASKET, BRUSH PLATE	30057	1
29	BUSHING, BRUSH PIVOT	30064	2
30	WASHER, PLAIN 3/8	30075	3
31	KNOB	30562	1
32	BRACKET, SPRAYBAR HOLDER	30569	1
33	SPRING PIN	30707	1
34	NUT, HEX LOCK 1/2-13	30920	2
35	WELDMENT, BRUSH PLATE & MOTOR BRACKET	30973	1
36	MOTOR, BRUSH-TYPE 115V	32173	1
37	MOTOR TIMING PULLEY, 115V	32175	1
38	STEM ADAPTER 3/8"	32181	1
39	SWIVEL ELBOW 3/8"	32189	1

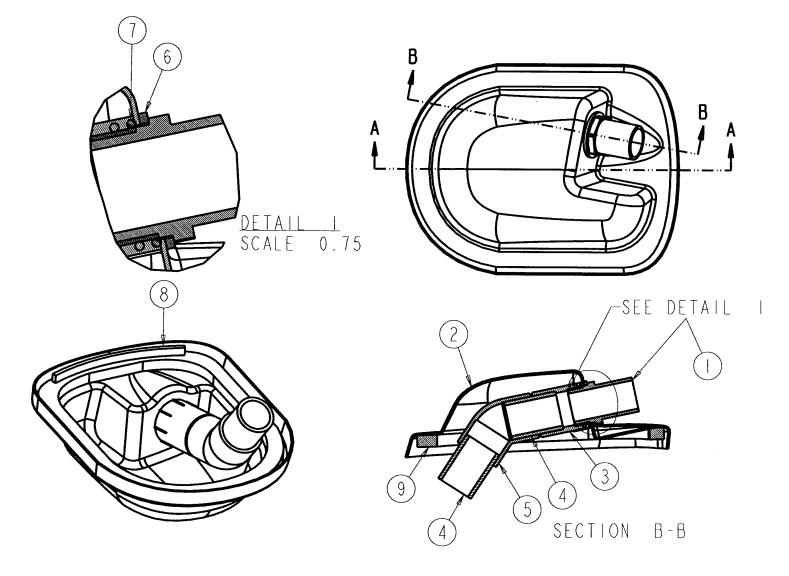
PUMP ASSEMBLY (REF. # 30645)

ITEM	DESCRIPTION	PART #	QTY
1	WASHER-LOCK (I/T) #10	11007	2
2	FITTING QUICK CONN. NIPPLE X ¼" FPT	14881	1
3	SCREW-SLOTTED FILLISTER HEAD M4 X .70 – 10	23192	2
4	PUMP	32180	1
5	UNION TEE 3/8"	32182	1
6	PLUG IN ELBOW 3/8"	32183	2
7	SOLENOID VALVE 1/4" PORT (120V)	32185	1
8	MALE CONNECTOR 3/8"	32186	3
9	HOSE-3/8" OD X 1 – ¼" LG	32314	1
10	HOSE-3/8" OD X 5" LG	32316	1
11	HOSE-3/8" OD X 22" LG	32317	1
12	HOSE-3/8" OD X 39" LG	32318	1
13	BRACKET – SOLENOID	32320	1
14	HOSE-3/8" OD X 2 – 1/2" LG	32342	2
15*	MOUNTING SPACER	15666	4
16*	SCREW-PHIL. PAN HD MACHINE SCREW #10-24X1-1/4 (SS)	19205	4

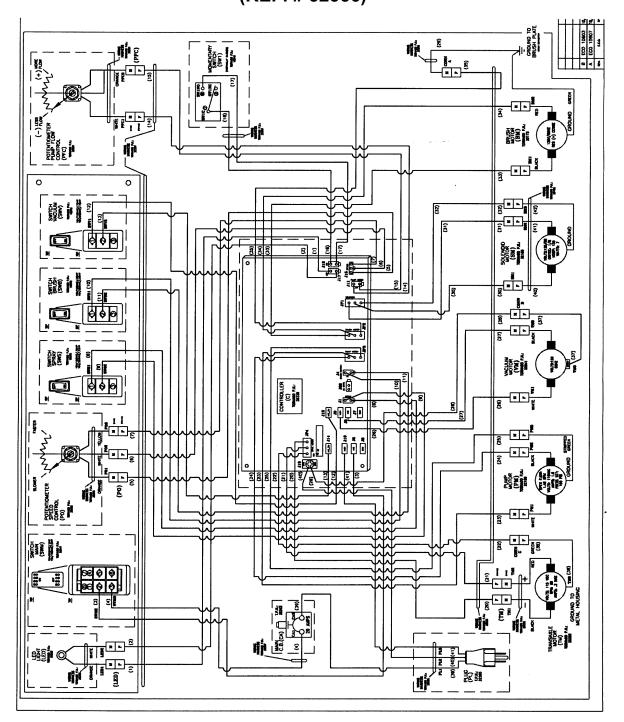


RECOVERY DOME ASSEMBLY (REF. # 30646)

	BILL OF MATERIALS						
ITEM	ITEM OTY PART NUMBER DESCRIPTION						
I		9270	FITTING-RECOVERY HOSE				
2	1	30025	COVER-TOP TANK				
3		30059	FITTING, FEMALE-COVER				
4	2	30060	PIPE-COVER I 1/4" PVC				
5	1	30061	ELBOW-COVER 45 DEG. PVC				
6	1	30062	WASHER-COVER				
7	2	30063	O-RING -COVER				
8		31403	SUPPORT GASKET				
9	1	31300	GASKET-COVER				



WIRING DIAGRAM (REF. # 32356)



WIRING DIAGRAM (REF. # 32356)

	WIRE NO'S	AWG	TYPE	COLOR	FROM	то
[1	18	$\overline{}$	ORANGE	C(J17)	LED1
	2	18	\bowtie	WHITE	C(J17)	LED2
	3	14	\bowtie	BLACK	C(J2)	SWM2
	4	14	\bowtie	ORANGE	CA1	SWM3
	5	18	\bowtie	ORANGE	C(J15)	P01
	6	18	\bowtie	WHITE	C(J15)	PO2
ω.	7	18	\bowtie	YELLOW	C(J15)	P03
N IS	8	18	\bowtie	BLUE	C(J1)	SWS1
RING HARNES T.P.N.: 32357	9	18	\bowtie	WHITE	C(J1)	SWS2
AR 32	10	18	\bowtie	YELLOW	C(J4)	SWB1
II	11	18	\succ	ORANGE	C(J4)	SWB2
υz	12	18	\succ	RED	C(J12)	SWV1
Ч.	13	18	\ge	BLACK	C(J14)	SWV2
WIRING HARNESS T.P.N.: 32357	14	18	\succ	WHITE	C(J11)	PFC1
-	15	18	\geq	ORANGE	C(J11)	PFC3
	16	18	\geq	YELLOW	C(J13)	SW1C
	17	18	\geq	WHITE	C(J13)	SW1NO
	18	\geq	\geq		\geq	\geq
	19	\geq	\geq		\geq	\geq
	20	14	\ge	BLACK	C(JP4)	TM1
	21	14	\ge	RED	C(JP4)	TM2
	22	18	\ge	GREEN	C(JP4)	CONN C
S	23	18	\bowtie	RED	C(JP3)	PM1
RING HARNESS T.P.N: 32358	24	18	\bowtie	BLACK	C(JP3)	PM2
23 23	25	18	\bowtie	GREEN	C(JP3)	PM3
l∐ Ω	26	18	\bowtie	WHITE	C(18)	VM1
	27	18	\sim	BLACK	C(J5)	VM2
WIRING T.P.N	28	18	\sim	GREEN	C(J19)	VM3
<u>ы</u> н.	29	18	\bowtie	GREEN	CONN A	GROUND
>	30	18	$\mathrel{>}$	RED	C(JP1)	SM1
	31	18	\Leftrightarrow	BLACK	C(JP1)	SM2
	32	18	\Leftrightarrow	GREEN	C(JP1)	SM3
	33	18	\Leftrightarrow	BLACK	C(JP2)	BM1
	34	18	$\langle \rangle$	RED	C(JP2)	BM2
	35	18	\Leftrightarrow	GREEN	C(JP2)	CONN A
	36	\leq	\Leftrightarrow			
	37	18	\diamondsuit	GREEN	CONN B	VM3
	38	18	\bigtriangleup	GREEN	CONN C	TM3
WIRING HARNESS T.P.N.: 32365						
¥ m	39	12	\geq	BLACK	PL1	CA2
	40	12	\geq	GREEN	PL2	C(J19)
N N	41	12	\geq	WHITE	PL3	C(J2)
WIRI T.F						